Response of Prestretched Nematic Elastomers to External Fields

Andreas Menzel,¹ Harald Pleiner,² and Helmut R. Brand^{1,2}

¹Theoretische Physik III, Universität Bayreuth, Germany ²Max Planck Institute for Polymer Research, Mainz, Germany

5th International Liquid Crystal Elastomer Conference, September 24 - 26, 2009, Kent State University, Ohio, USA

http://www.mpip-mainz.mpg.de/~pleiner/lcpe.html



Prestretched Nematic Elastomers

< 回 > < 回 > < 回 >

Outline

Introduction

- 2 Elasticity Including Nonlinear Relative Rotations
 - Energetics
 - Perpendicular Stretching
- 3 Linear Response under Pre-Strain
 - Effective Linear Shear Modulus
 - Director Reorientability

Conclusions

() < () < () < () < () < () < () < () < () < () < () < () < () < () < () < () < () < () < () < () < () < () < () < () < () < () < () < () < () < () < () < () < () < () < () < () < () < () < () < () < () < () < () < () < () < () < () < () < () < () < () < () < () < () < () < () < () < () < () < () < () < () < () < () < () < () < () < () < () < () < () < () < () < () < () < () < () < () < () < () < () < () < () < () < () < () < () < () < () < () < () < () < () < () < () < () < () < () < () < () < () < () < () < () < () < () < () < () < () < () < () < () < () < () < () < () < () < () < () < () < () < () < () < () < () < () < () < () < () < () < () < () < () < () < () < () < () < () < () < () < () < () < () < () < () < () < () < () < () < () < () < () < () < () < () < () < () < () < () < () < () < () < () < () < () < () < () < () < () < () < () < () < () < () < () < () < () < () < () < () < () < () < () < () < () < () < () < () < () < () < () < () < () < () < () < () < () < () < () < () < () < () < () < () < () < () < () < () < () < () < () < () < () < () < () < () < () < () < () < () < () < () < () < () < () < () < () < () < () < () < () < () < () < () < () < () < () < () < () < () < () < () < () < () < () < () < () < () < () < () < () < () < () < () < () < () < () < () < () < () < () < () < () < () < () < () < () < () < () < () < () < () < () < () < () < () < () < () < () < () < () < () < () < () < () < () < () < () < () < () < () < () < () < () < () < () < () < () < () < () < () < () < () < () < () < () < () < () < () < () < () < () < () < () < () < () < () < () < () < () < () < () < () < () < () < () < () < () < () < () < () < () < () < () < () < () < () < () < () < () < ()

Monodomain Side-Chain Nematic Elastomers

Experiment:

- linear anisotropic elasticity
- nonlinear stress-strain plateau for perpendicular stretching
- accompanied by a complete director reorientation

Description and Interpretation:

effective linear modulus and director relaxation under pre-strain?



・ 同 ト く ヨ ト く ヨ ト (三)

Monodomain Side-Chain Nematic Elastomers

Experiment:

- linear anisotropic elasticity
- nonlinear stress-strain plateau for perpendicular stretching
- accompanied by a complete director reorientation



Description and Interpretation:

effective linear modulus and director relaxation under pre-strain?



4 E N 4 E N

Results

Stretching a mono-domain nematic elastomer perpendicularly the resulting elastic plateau at finite strains

- comes with a vanishing effective linear modulus and a divergent director reorientability at its beginning and end (soft mode)
- this bifurcation-type behavior is a genuine manifestation of the role of nonlinear relative rotations
- it requires two independent preferred directions and discriminates nematic LSCEs from simple anisotropic solids

and

- this soft mode behavior is not related to the proposed Nambu-Goldstone mode ("soft-elasticity"), nor is any closeness to an ideal soft-elastic behavior ("semi-soft elasticity") required:
- the described scenario is found also for cases, where the plateau starts at very large applied strains

Results

Stretching a mono-domain nematic elastomer perpendicularly the resulting elastic plateau at finite strains

- comes with a vanishing effective linear modulus and a divergent director reorientability at its beginning and end (soft mode)
- this bifurcation-type behavior is a genuine manifestation of the role of nonlinear relative rotations
- it requires two independent preferred directions and discriminates nematic LSCEs from simple anisotropic solids

and

- this soft mode behavior is not related to the proposed Nambu-Goldstone mode ("soft-elasticity"), nor is any closeness to an ideal soft-elastic behavior ("semi-soft elasticity") required:
- the described scenario is found also for cases, where the plateau starts at very large applied strains

비교 《 문 》 《 문 》 《 집 》 《 미 》

Elastic and Orientational Degrees of Freedom

Network:

$$da_{\alpha} = R_{\alpha j} \Xi_{jk} dr_k$$

Eulerian strain tensor

$$\begin{aligned} \varepsilon_{ik} &= \frac{1}{2} [\delta_{ik} - \Xi_{ij} \Xi_{ik}] \\ &= \frac{1}{2} [\delta_{ik} - (\partial a_{\alpha} / \partial r_k) (\partial a_{\alpha} / \partial r_i)] \\ &= \frac{1}{2} [\partial u_i / \partial r_k + \partial u_k / \partial r_i - (\partial u_j / \partial r_i) (\partial u_j / \partial r_k)] \end{aligned}$$

Nematic: Director $\hat{\mathbf{n}} = \mathbf{S} \cdot \hat{\mathbf{n}}$ and toy

 $\hat{\boldsymbol{n}} = \boldsymbol{S} \cdot \hat{\boldsymbol{n}}_{\boldsymbol{0}}$ and textures $(\nabla_j \boldsymbol{n}_i)$

A (1) > A (2) > A (2) >

Energetics

Relative Rotations

Coupling:

- rotations of the anisotropic network $\hat{n}^{nw} = R^{-1} \cdot \hat{n}_0^{nw}$ (there is no closed expression for R^{-1} in terms of $\partial u_i / \partial r_i$)
- rotations of the nematic director $\hat{n} = S \cdot \hat{n}_0$

• relative rotations (projections)¹

$$\begin{split} \tilde{\boldsymbol{\Omega}} &\equiv \hat{\boldsymbol{n}} - \gamma \, \hat{\boldsymbol{n}}^{\boldsymbol{nw}} \\ \tilde{\boldsymbol{\Omega}}^{\boldsymbol{nw}} &\equiv - \hat{\boldsymbol{n}}^{\boldsymbol{nw}} + \gamma \, \hat{\boldsymbol{n}} \end{split}$$

with $\gamma \equiv \hat{\pmb{n}} \cdot \hat{\pmb{n}}^{nw}$ resulting in $\tilde{\pmb{\Omega}} \cdot \hat{\pmb{n}}^{nw} = 0 = \tilde{\pmb{\Omega}}^{nw} \cdot \hat{\pmb{n}}$

A. M. Menzel, H. Pleiner and H. R. Brand, J. Chem. Phys. 126 (2007) 234901.

Prestretched Nematic Elastomers



Free Energy

Power series expansion in ε_{ij} , $\tilde{\Omega}_i$, $\tilde{\Omega}_j^{nw}$, and n_i and all its couplings up to some order here: simplified model (analytical treatment) - elastic nonlinearities neglected

$$F = c_{1} \varepsilon_{ij} \varepsilon_{ij} + \frac{1}{2} c_{2} \varepsilon_{ii} \varepsilon_{jj} + \dots + \frac{1}{2} D_{1} \tilde{\Omega}_{i} \tilde{\Omega}_{i} + D_{1}^{(2)} (\tilde{\Omega}_{i} \tilde{\Omega}_{i})^{2} + D_{1}^{(3)} (\tilde{\Omega}_{i} \tilde{\Omega}_{i})^{3} + D_{2} n_{i} \varepsilon_{ij} \tilde{\Omega}_{j} + D_{2}^{nw} n_{i}^{nw} \varepsilon_{ij} \tilde{\Omega}_{j}^{nw} + D_{2}^{(2)} n_{i} \varepsilon_{ij} \varepsilon_{jk} \tilde{\Omega}_{k} + D_{2}^{nw,(2)} n_{i}^{nw} \varepsilon_{ij} \varepsilon_{jk} \tilde{\Omega}_{k}^{nw} - \frac{1}{2} \epsilon_{a} (n_{i} E_{i})^{2}$$

reduces in linear order to de Gennes' expression



< 回 > < 回 > < 回 >

Plateau for Perpendicular Stretch - Eulerian

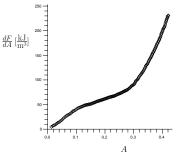


Fig.1: Stress-strain data measured by Urayama et al.^{*a*} transferred to the representation in terms of the stretch amplitude $A = \partial u_z / \partial z$ and dF/dA.

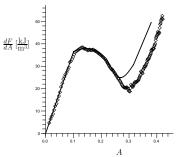


Fig.2: Same stress-strain data as in Fig.1 with nonlinear purely elastic contributions by the network of polymer backbones subtracted. The line is the result of the theoretical model a

^aA. Menzel, H.P., and H.R. Brand, *J. Appl. Phys.* **105** (2009) 013503.



^aK. Urayama, R. Mashita, I. Kobayashi, and T. Takigawa, *Macromol.* **40** (2007) 7665.

Plateau for Perpendicular Stretch - Lagrangian

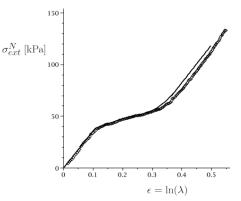


Fig.3: The same stress-strain data points of Urayama et al. and the theoretical line obtained by the present model (with the nonlinear elastic experimental contributions added) – now in the representation of the nominal stress as a function of the true strain.

Director Reorientation

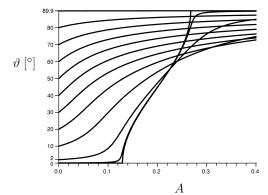


Fig.4: Angle ϑ between the director orientation and the *x* axis under the influence of an externally imposed strain *A* for various initial director orientations $\vartheta_0 = \vartheta(A = 0)$, e.g. 0° , 0.1° , 2° , 10° , $\ldots 80^\circ$, and 89.9° , respectively. For $\vartheta_0 = 0^\circ$ (perpendicular stretch) a singular threshold behavior is found.

▲撮 ▶ ▲ 臣 ▶ ▲ 臣

Perpendicular Stretching

Forward bifurcation

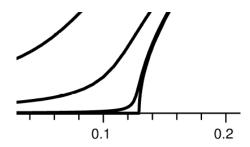


Fig.4a: $\vartheta = \vartheta(A)$; same as Fig.4 with the area around A_c enlarged

In the vicinity of A_c an amplitude equation can be derived analytically for the case $\vartheta_0 = 0$

$$0 = \vartheta \{ a(A_c - A) + g \vartheta^2 \} + \mathcal{O}(\vartheta^5).$$

 \rightarrow forward bifurcation with exchange of stability between $\vartheta = 0$ for $A < A_c$ and $\vartheta \sim \sqrt{A - A_c}$ for $A > A_c$

for $\vartheta_0 > 0$ an imperfect bifurcation is obtained



Perpendicular Stretching

Forward bifurcation

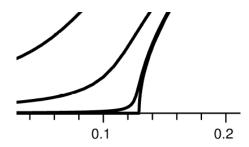


Fig.4a: $\vartheta = \vartheta(A)$; same as Fig.4 with the area around A_c enlarged

In the vicinity of A_c an amplitude equation can be derived analytically for the case $\vartheta_0 = 0$

$$0 = \vartheta \{ a(A_c - A) + g \vartheta^2 \} + \mathcal{O}(\vartheta^5).$$

 \longrightarrow forward bifurcation with exchange of stability between $\vartheta = 0$ for $A < A_c$ and $\vartheta \sim \sqrt{A - A_c}$ for $A > A_c$

for $\vartheta_0 > 0$ an imperfect bifurcation is obtained



11/27

Pleiner (MPI-P Mainz)

- a forward bifurcation is similar to a second order phase transition
- an (effective) susceptibility vanishes at the phase transition (at onset)
- giving rise to diverging fluctuations (soft mode)
- in contrast to Nambu-Goldstone modes, where a susceptibility is identically zero throughout the whole phase due to symmetry reasons
- example: director rotations in a smectic C phase: azimuthal (on the cone) Nambu-Goldstone mode tilt angle: soft only at the smectic A to C transition
- for imperfect bifurcations no diverging fluctuations



- a forward bifurcation is similar to a second order phase transition
- an (effective) susceptibility vanishes at the phase transition (at onset)
- giving rise to diverging fluctuations (soft mode)
- in contrast to Nambu-Goldstone modes, where a susceptibility is identically zero throughout the whole phase due to symmetry reasons
- example: director rotations in a smectic C phase: azimuthal (on the cone) Nambu-Goldstone mode tilt angle: soft only at the smectic A to C transition
- for imperfect bifurcations no diverging fluctuations



- a forward bifurcation is similar to a second order phase transition
- an (effective) susceptibility vanishes at the phase transition (at onset)
- giving rise to diverging fluctuations (soft mode)
- in contrast to Nambu-Goldstone modes, where a susceptibility is identically zero throughout the whole phase due to symmetry reasons
- example: director rotations in a smectic C phase: azimuthal (on the cone) Nambu-Goldstone mode tilt angle: soft only at the smectic A to C transition

for imperfect bifurcations no diverging fluctuations



- a forward bifurcation is similar to a second order phase transition
- an (effective) susceptibility vanishes at the phase transition (at onset)
- giving rise to diverging fluctuations (soft mode)
- in contrast to Nambu-Goldstone modes, where a susceptibility is identically zero throughout the whole phase due to symmetry reasons
- example: director rotations in a smectic C phase: azimuthal (on the cone) Nambu-Goldstone mode tilt angle: soft only at the smectic A to C transition
- for imperfect bifurcations no diverging fluctuations



비교 《 문 》 《 문 》 《 집 》 《 미 》

Homeotropic geometry

For a given prestrain A – that results in a given compression B, shear S, and tilt angle ϑ

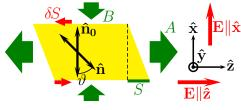


Fig.5: Homeotropic geometry

- **1** a small shear δS is added and the effective shear modulus is calculated
- 2) an external field is applied (\parallel and \perp to \hat{n}_0) and the reorientability of the director is calculated

Effective linear shear modulus

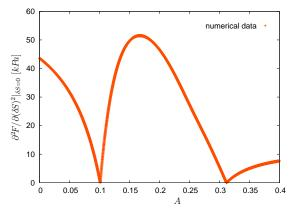


Fig.6: Effective shear modulus $\partial^2 F/\partial(\delta S)^2|_{\delta S=0}$ as a function of the prestretching amplitude *A*. Here, the system is prestretched in a direction perfectly perpendicular to the initial director orientation \hat{n}_0 . The zeroes of the effective shear modulus at the beginning and end of the plateau denote diverging fluctuations.

Effective linear shear modulus

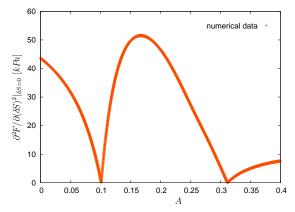


Fig.6: Effective shear modulus $\partial^2 F/\partial(\delta S)^2|_{\delta S=0}$ as a function of the prestretching amplitude *A*. Here, the system is prestretched in a direction perfectly perpendicular to the initial director orientation \hat{n}_0 . The zeroes of the effective shear modulus at the beginning and end of the plateau denote diverging fluctuations.

Pleiner (MPI-P Mainz)

Director reorientability

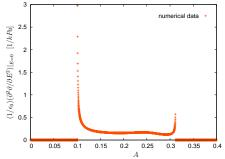


Fig.7: Reorientability $\partial^2 \vartheta / \partial E^2|_{E=0}$ as a function of the prestretching amplitude *A*, where the divergencies take place at the beginning and end of the plateau ($\mathbf{E} \perp \hat{\mathbf{n}}_0$)



Director reorientability

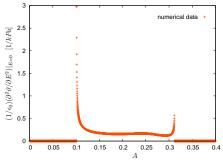


Fig.7: Reorientability $\partial^2 \vartheta / \partial E^2|_{E=0}$ as a function of the prestretching amplitude *A*, where the divergencies take place at the beginning and end of the plateau ($\mathbf{E} \perp \hat{\mathbf{n}}_0$)

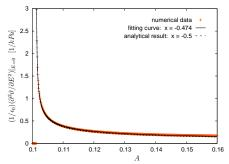


Fig.8: Same theoretical data fitted in the region $\vartheta \gtrsim 0$ by a curve $\propto (A - A_c)^x$ with $x \approx -1/2$, thus clearly indicating a soft mode behavior in mean field description



Oblique Pre-Strain

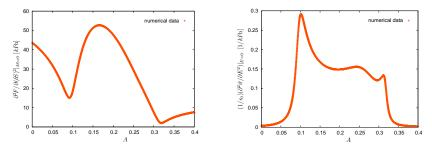
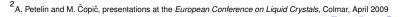


Fig.9: Effective shear modulus $\partial^2 F / \partial (\delta S)^2|_{\delta S=0}$ (left) and reorientability $\partial^2 \vartheta / \partial E^2|_{E=0}$ (right) as a function of the prestretching amplitude *A*. Here, the initial director orientation \hat{n}_0 slightly deviates from the perfectly perpendicular orientation by an angle of 0.01 rad (0.57°).

imperfect bifurcation: no divergent fluctuations²



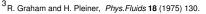
Remarks

the fluctuations at the bifurcation do not diverge (the effective linear modulus remains non-zero)

- for an oblique prestretch
- due to boundary induced director inhomogeneities (necking)
- due to macroscopic material inhomogeneities
- if the fluctuations are treated nonlinearly³

there is no bifurcation (no diverging fluctuations)

- in the planar geometry (the small shear added is not in the director reorientation plane)
- for an external field in *y* direction (perpendicular to the director reorientation plane)




Remarks

the fluctuations at the bifurcation do not diverge (the effective linear modulus remains non-zero)

- for an oblique prestretch
- due to boundary induced director inhomogeneities (necking)
- due to macroscopic material inhomogeneities
- if the fluctuations are treated nonlinearly³

there is no bifurcation (no diverging fluctuations)

- in the planar geometry (the small shear added is not in the director reorientation plane)
- for an external field in *y* direction (perpendicular to the director reorientation plane)





Semisoftness

- the general scenario elastic plateau with vanishing effective linear modulus at its beginning and end – has also been described by other methods⁴
- often, it is connected to semi-softness, where a small parameter α describes the (small) deviation from ideal softness;⁵

the plateau starts at $\lambda_1 \approx 1 + \alpha$ and the slope of the plateau is $3\mu\alpha$ (cf. Chaps. 7.4 and 7.5 of Ref. 5)

 however, the smallness of A_c ≈ 0.1 (corresponding to α ≈ 0.1) is not a necessary condition for the soft mode behavior at the beginning and end of the plateau



Prestretched Nematic Elastomers

⁴ J. S. Biggins, E. M. Terentjev, and M. Warner, *Phys. Rev. E* **78** (2008) 041704 and F. F. Ye and T. C. Lubensky, *J. Phys. Chem. B* **113** (2009) 3853

M. Warner and E.M. Terentjev, Liquid Crystal Elastomers, Clarendon Press, Oxford (2003)

Semisoftness

- the general scenario elastic plateau with vanishing effective linear modulus at its beginning and end – has also been described by other methods⁴
- often, it is connected to semi-softness, where a small parameter α describes the (small) deviation from ideal softness;⁵

the plateau starts at $\lambda_1 \approx 1 + \alpha$ and the slope of the plateau is $3\mu\alpha$ (cf. Chaps. 7.4 and 7.5 of Ref. 5)

 however, the smallness of A_c ≈ 0.1 (corresponding to α ≈ 0.1) is not a necessary condition for the soft mode behavior at the beginning and end of the plateau



⁴J. S. Biggins, E. M. Terentjev, and M. Warner, *Phys. Rev. E* **78** (2008) 041704

and F. F. Ye and T. C. Lubensky, J. Phys. Chem. B 113 (2009) 3853

M. Warner and E.M. Terentjev, *Liquid Crystal Elastomers*, Clarendon Press, Oxford (2003)

High Plateau

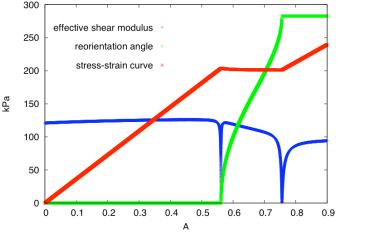


Fig.10: In this case the plateau starts at a rather large pre-strain $A_c \approx 0.56$ (or $\lambda \approx 2.3$) and ends at $A \approx 0.76$ (or $\lambda \approx 4.2$) – the scenario is the same as for very small A_c .

Summary

- the scenario of an elastic plateau at finite perpendicular stretching, with a vanishing effective linear modulus and a divergent director reorientability at its beginning and end (soft mode), is a genuine manifestation of an instability due to nonlinear relative rotations;
- it requires two independent preferred directions and discriminates these systems from simple anisotropic solids;
- there is no need for a small parameter⁶, nor for the closeness to an ideal soft-elastic behavior (Nambu-Goldstone or almost Nambu-Goldstone mode)

- the soft mode scenario can happen, even when the plateau starts at very high strains

⁶it has now been conceded during this conference that the semi-soft parameter describing the deviations from the "ideal" soft elasticity is not necessarily small



Pleiner (MPI-P Mainz)

Summary

- the scenario of an elastic plateau at finite perpendicular stretching, with a vanishing effective linear modulus and a divergent director reorientability at its beginning and end (soft mode), is a genuine manifestation of an instability due to nonlinear relative rotations;
- it requires two independent preferred directions and discriminates these systems from simple anisotropic solids;
- there is no need for a small parameter⁶, nor for the closeness to an ideal soft-elastic behavior (Nambu-Goldstone or almost Nambu-Goldstone mode)

– the soft mode scenario can happen, even when the plateau starts at very high strains

⁶it has now been conceded during this conference that the semi-soft parameter describing the deviations from the "ideal" soft elasticity is not necessarily small





Summary

- the scenario of an elastic plateau at finite perpendicular stretching, with a vanishing effective linear modulus and a divergent director reorientability at its beginning and end (soft mode), is a genuine manifestation of an instability due to nonlinear relative rotations;
- it requires two independent preferred directions and discriminates these systems from simple anisotropic solids;
- there is no need for a small parameter⁶, nor for the closeness to an ideal soft-elastic behavior (Nambu-Goldstone or almost Nambu-Goldstone mode)

- the soft mode scenario can happen, even when the plateau starts at very high strains

⁶it has now been conceded during this conference that the semi-soft parameter describing the deviations from the "ideal" soft elasticity is not necessarily small





Lagrange description

Comparing the initial dimension I_0 to the actual dimension (in the direction of the external force F_{ext}), the ratio

$$\lambda = \frac{l}{l_0} \tag{1}$$

is taken as a measure of the induced strain. Sometimes, the so called true strain $\epsilon = \ln(\lambda)$ is taken as a variable. Stresses are recorded either as true stress

$$\sigma_{ext} = \frac{F_{ext}}{l_x l_y} \tag{2}$$

or as nominal stress

$$\sigma_{ext}^{N} = \frac{F_{ext}}{I_{x,0}I_{y,0}},\tag{3}$$

From the experimental point of view the initial dimension I_0 is considered to be constant and the current sample dimension I is changed.

Pleiner (MPI-P Mainz)

Prestretched Nematic Elastomers

Eulerian description

In the hydrodynamic (Eulerian) picture the current dimension of the sample *l* is considered to be constant, and what changes is the initial dimension l_0 . For the displacement field $u_z = Az$ (or $l_z - l_{z,0} = Al_z$) the strain is

$$\lambda = \frac{1}{1 - A}.\tag{4}$$

and the stresses are

$$\sigma_{ext} \equiv \frac{F_{ext}}{l_x l_y} = \frac{dF}{dA},$$
(5)
$$\sigma_{ext}^N \equiv \frac{F_{ext}}{l_{x,0} l_{y,0}} = (1-A)\frac{dF}{dA}.$$
(6)

Here, the expressions on the left of Eqs. (5) and (6) are given as functions of λ , the expressions on the right as functions of A. The connection between both follows from Eq. (4).

22/27

イロト 不得 トイヨト イヨト ヨ

Constrained equilibrium

As an ansatz we use for the displacement fields

$$u_z = Az + Sx, \qquad (7$$

$$u_x = Bx \qquad (8)$$

$$u_y = Cy. \qquad (9)$$

and for the director orientation

$$\hat{\boldsymbol{n}} = (\cos \vartheta, 0, \sin \vartheta)$$
 (10)

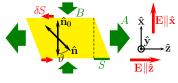


Fig.5: homeotropic geometry

For a given initial orientation ϑ_0 and external stretch *A*, the values *S*(*A*), *B*(*A*), and $\vartheta(A)$ follow from the equilibrium conditions $\partial F/\partial S = 0$, $\partial F/\partial B = 0$, and $\partial F/\partial \vartheta = 0$ (the compression *C* follows from the incompressibility condition)



Shear and compression

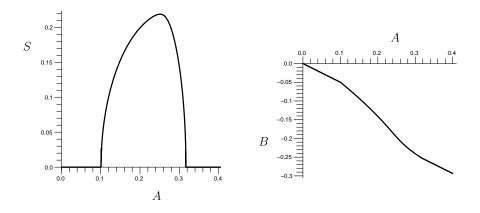


Fig.11: The shear S(A) and the compression B(A) as a function of the pre-strain amplitude A.

Effective linear modulus

For each given pre-strain A a small shear δS is added,

$$u_z = Az + [S(A) + \delta S]x \tag{11}$$

and the free energy (including δS) is again minimized w.r.t. ϑ and then calculated to lowest order in δS

$$F_{A} = \frac{1}{2}c_{eff}(A)(\delta S)^{2} + \mathcal{O}(\delta S)^{3}$$
(12)

The effective linear modulus $c_{eff}(A) = \partial^2 F_A / \partial (\delta S)^2 |_{\delta S=0}$ is shown in Figs. 6 and 9.



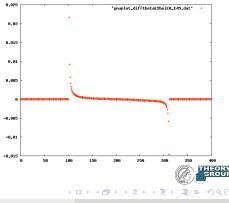
(人間) くうりくうり う

Orientability

For given external field **E** in the x-z plane and a given pre-strain A, the system of constrained equilibrium conditions $\partial F/\partial \vartheta = \partial F/\partial B = \partial F/\partial S = 0$ is solved, resulting in $F = F(\mathbf{E}, A)$.

For each value of *A*, there is $\partial \vartheta / \partial E|_{E=0} = 0$ due to stability reasons.

Therefore, we take the second derivative $\partial^2 \vartheta / \partial E^2|_{E=0}$ as a measure for the reorientability of the director $\hat{\boldsymbol{n}}$ in an external field for a given stretching amplitude *A*. In Fig.7 this reorientability is shown for $\boldsymbol{E} \perp \hat{\boldsymbol{n}}_0$, while for $\boldsymbol{E} \parallel \hat{\boldsymbol{n}}_0$ the sign of it is reversed. The case $E_x = E_z$ is shown on the right



Divergence of the orientability

• the coefficients of the amplitude equation close to the threshold $(E^2 = E_{x,z}^2)$

$$0 = \vartheta \{ a(A_c - A) + g \vartheta^2 \} + \mathcal{O}(\vartheta^5).$$
(13)

generally acquire field contributions $\sim E^2$ due to the dielectric anisotropy energy

- in the limit $E \rightarrow 0$ one can write, e.g. $A_c(E) = A_c(1 + \zeta_A E^2)$
- for $A \gtrsim A_c$ this leads to the field dependence of the tilt angle

$$\vartheta = \sqrt{\frac{a}{g(E)}(A - A_c(E))} \approx \sqrt{\frac{a}{g}(A - A_c)} \left(1 + \zeta E^2 + \frac{\zeta_A}{2} \frac{A_c}{A_c - A} E^2\right)$$
(14)

and to the orientability

$$\partial^2 \vartheta / \partial E^2|_{E=0} \sim (A-A_c)^{-1/2} + \mathcal{O}((A-A_c)^{1/2})$$

which is observed in Fig.8.

Pleiner (MPI-P Mainz)

